


# Portavant



# **Portavant** – the innovative system for glass sliding doors sets new standards





#### **COMFORT STOP**

# The cushioning system for your safety:

Slows the glass door effectively, gently and quietly irrespective of its weight and speed of closure, and does so over a distance of several centimetres.



#### **EXACT TRIGGER**

#### The mechanism for reliability:

A revolutionary Portavant design principle (patent pending) ensures

that the cushioning system always functions reliably.



#### **SYSTEM FIT**

# The modular solution for your installation:

Offers solutions for almost any installation situation with modular system components in a variety of combinations.



#### **AUTO CLOSE**

# The self-closing system to make you feel good:

Fully closes the glass door effectively, gently and quietly once it has been slowed down by the innovative cushioning system.



#### **EASY INSTALL**

# The solution for easy installation without glass cutout:

Turns the installation of glass sliding doors into a "foolproof" sequence.



#### **DESIGN SELECT**

# Perfection and variety for your design highlights:

means of beautiful, slender cover profiles in rounded or straight design and matching, innovative handles in your preferred colour.





### **COMFORT STOP**



## The cushioning system for your safety and comfort

**COMFORT STOP** slows the glass door effectively, gently and quietly irrespective of its weight and speed of closure, and does so over a distance of several centimetres.

- Prevents the door from banging hard with the associated noise and vibrations
- Reliably protects against glass breakage and damage to fittings and walls
- Prevents damage through doors "jumping out" or tilting
- Removes the risk of trapped fingers almost entirely



COMFORT STOP ensures that everything you appreciate remains safe.



# -

### **AUTO CLOSE**


### The self-closing system to make you feel good

**AUTO CLOSE** fully closes the glass door effectively, gently and quietly once it has been slowed down by the innovative cushioning system.

- Guarantees that the door closes completely even if not fully shut when in a hurry
- Keeps the door in position and prevents the door from opening by itself or bouncing back
- Undesirable consequences such as draughts, energy wastage, lack of acoustic separation

as well as visual impairment of a space because of doors not fully closed are a thing of the past

AUTO CLOSE ensures discretion and wellbeing in gently closed spaces offering comfort, silence, pleasant warmth and privacy as required.

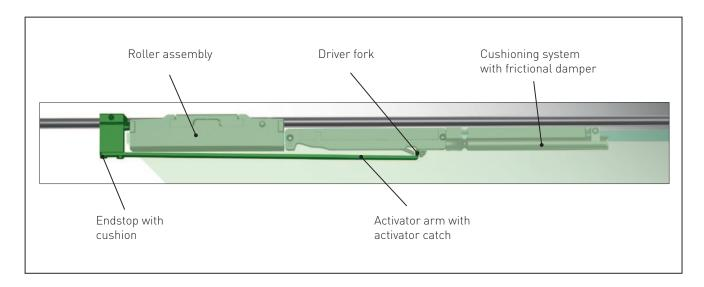


### **EXACT TRIGGER**



### The mechanism for reliability

Inside Portavant an intelligent design principle (patent pending) means outstanding quality and a long service life.



# The design principle offers decisive advantages in comparison to alternative systems:

#### Faultless assembly

The activator arm attached to the endstop ensures that the activator catch is always in the correct position and therefore always triggers the cushioning mechanism reliably. Damage to the cushioning system as a result of the faulty adjustment of the endstop or trigger is therefore impossible.

#### **Excess load protection**

If the door is closed too hard, the door still has some momentum at the end of the cushioning process. In this case with Portavant, the endstop stops the door preventing components of the cushioning system from breaking.

# Self-correction through independent engaging of activator arm

The Portavant self-correction mechanism means that the system remains fully functional even if the activator arm is not engaged completely after the assembly. If the door is carefully shut once and then opened again, the activator arm engages by itself.

# With EXACT TRIGGER the cushioning mechanism will always work correctly.



#### **EASY INSTALL**



### The solution for easy installation without glass cutout



#### No glass cutout necessary

The well-developed clamping technology makes work on the glass unnecessary. The suspension system has been developed in such a way that the sashes are securely held by the clamp mechanism. But if there is an exceptional requirement, the clamp mechanism can be combined with glass drill holes and safety studs.

#### Ease of assembly

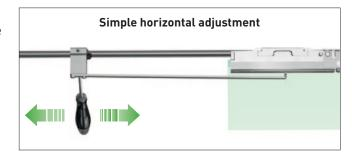
Portavant impresses through its ease of assembly and simple handling in all installation situations:

- The sash can be hung on the mounted track from the front without difficulty. No need to hang the heavy sash into the cover profile!
- Anti-tilting devices and safety catches can be fixed at a later time.

# Easy repositioning even once assembly has been completed

Portavant glass sliding doors can be adjusted sideways and in height at any time with only a few actions:

Horizontal adjustment:
The closed position of the door can be adjusted even once the cover profile has been fitted. The stop position of the sliding sash is readjusted simply by moving the endstop and activator arm. The cushioning system does not need to be readjusted. Nothing could be simpler!



Vertical adjustment:
 Each roller assembly can be adjusted by +/- 4
 mm in height to level the sash.

#### Adjustable floor guide

The elegant floor guide convinces through its simple adjustment to take account of the various glass thicknesses. The plastic inserts will safely guide 8 mm to 12.76 mm glass sashes. The closely fitting guide prevents the sashes from "rattling". The friction of the floor guide is matched with the self-closing system.

EASY INSTALL turns the installation of glass sliding doors into a "foolproof" sequence.



#### **SYSTEM FIT**



## The modular solution for your installation

The modular design construction of the Portavant system means that logistics and stocks can be adapted to customer requirements. The system components can be combined to take account of any installation situation and individual demands. You have the choice of ordering either complete

sets (incl. cover profiles, tracks and accessory kits) or individual components.

SYSTEM FIT with its modular solutions does everything you want your installation to do.


#### The Portavant system can be used in many different installation situations:



**Track fixed to wall** one sash or two sashes



**Track fixed to ceiling** one sash or two sashes



**Track fixed to ceiling with side-light** one sash or two sashes



**Track fixed to glass façade** one sash




# DESIGN SELECT

#### **DESIGN SELECT**

## Perfection and variety for your design highlights

Portavant combines highest quality with modern design. It fits harmoniously into every discerning ambience – be it private or business.

The beautifully shaped, sophisticated cover profiles are only 70 mm high. The rounded or straight cover profiles can be used to create a variety of design highlights.



Design highlights through Portavant with straight or rounded cover profile as well as rounded cover profiles on both sides (l. to r.)

The profiles are available in the following colours: anodised natural aluminium (EV1) and anodised "alinox" (stainless steel effect) brushed using a state-of-the-art production technology.





We can supply high quality finger pull handles as well as first-class pull handles in a colour coordinated with the profiles.

DESIGN SELECT for your design highlights.



### Familiar Willach quality

For more than 120 years Willach has stood for supreme quality, excellence in processing as well as the long service life of its products. You will find Willach's familiar high quality also in the products of the Portavant range:

#### Supreme technical quality:

- Minimum initial rolling resistance (Class 3, DIN EN 1527) gives rise to the outstanding easy running characteristics
- Extremely long service life (100,000 cycles, DIN EN 1527)
- Corrosion resistance (suitable for humid interior spaces in accordance with DIN EN 1527/1670)
- No maintenance

#### Traditional delivery reliability

The standard product range is held in stock in the factory at Ruppichteroth (Germany) and delivered with Willach's familiar delivery reliability and dependability.

#### **Competent advice**

Competent advice and technical support for all questions are provided by technical office and field staff. With Portavant, too, you benefit from the company's traditionally high service quality.





### **Technical information**

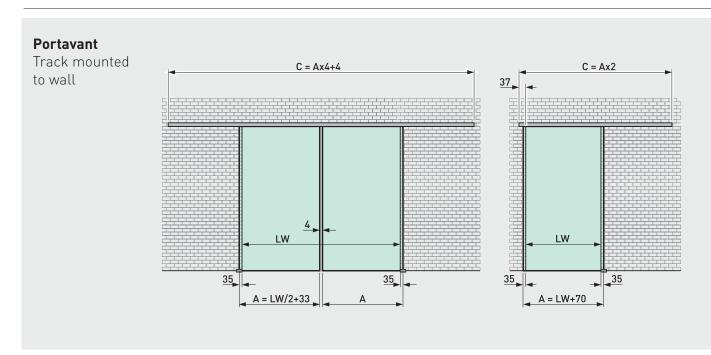
Technical information for wall and ceiling mounting	
Door weight	Up to 80 kg with cushioning system Up to 120 kg without cushioning system
Glass width for sliding door	< 720 mm without cushioning system Between 720 mm and 1050 mm with max. one cushioning system per sash > 1050 mm with max. two cushioning systems per sash
Glass thickness for sliding door Tempered glass Laminated safety glass	8 / 10 / 12 mm 8,76 / 10,76 / 12,76 mm
Glass thickness for stationary glazing Tempered glass Laminated safety glass	8 / 10 / 12 mm 8,76 / 10,76 / 12,76 mm
Available profile lengths	1996 mm, 2996 mm, 3996 mm, 5996 mm as well as fixed lengths (cut to measure)
Roller assemblies	High quality, precise roller bearings with plastic coating
Execution	One sash or two sashes, for right and left hand use, for ceiling mounting also with side-light

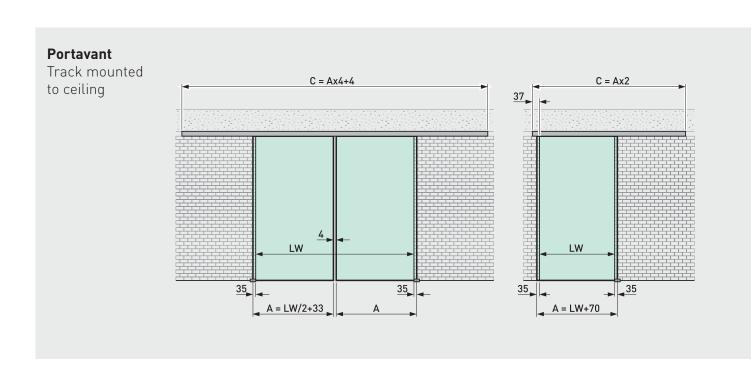
Technical information for track mounted to glass façade	
Door weight	Up to 80 kg with cushioning system Up to 120 kg without cushioning system
Glass width for sliding door	< 720 mm without cushioning system Between 720 mm and 1050 mm with max. one cushioning system per sash > 1050 mm with max. two cushioning systems per sash
Glass thickness for sliding door Tempered glass Laminated safety glass	8 / 10 / 12 mm 8,76 / 10,76 / 12,76 mm
Glass façade thicknesses Tempered glass Laminated safety glass	10 / 12 mm 10,76 / 12,76 mm
Available clear widths	1000 mm / 1200 mm available as complete sets, individual components for additional design possibilities can also be supplied.
Roller assemblies	High quality, precise roller bearings with plastic coating
Execution	One sash*, for right and left hand use

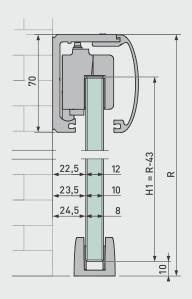
<sup>\*</sup>Please contact us for two-sash systems

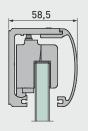


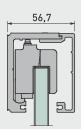
## **Build variability to meet customer requirements**





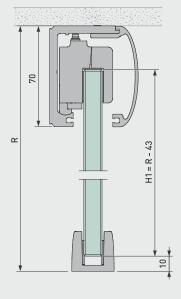


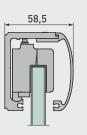


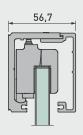


Determination of glass height: H = R - 43 mm

Determination of glass width: A = LW + 70 mm (one sash) A = LW/2 + 33 mm (two sashes)







Determination of glass height: H = R - 43 mm

Determination of glass width: A = LW + 70 mm (one sash) A = LW/2 + 33 mm (two sashes)

#### Key

A = glass width of sliding sash

B = glass width of fixed sash

B0 = transom light width

C = track length

H1 = glass height of sliding sash

H2 = glass height of fixed sash

LH = clear height

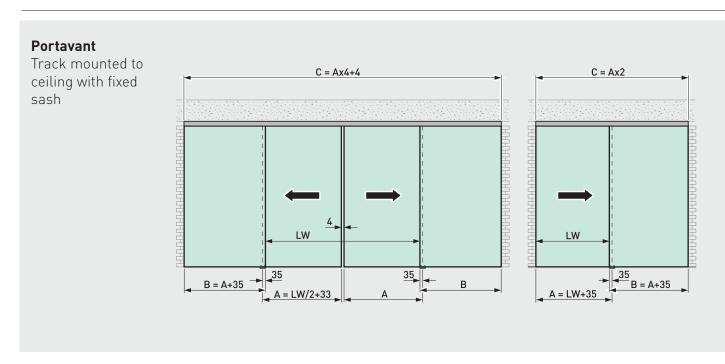
LW = clear width (opening)

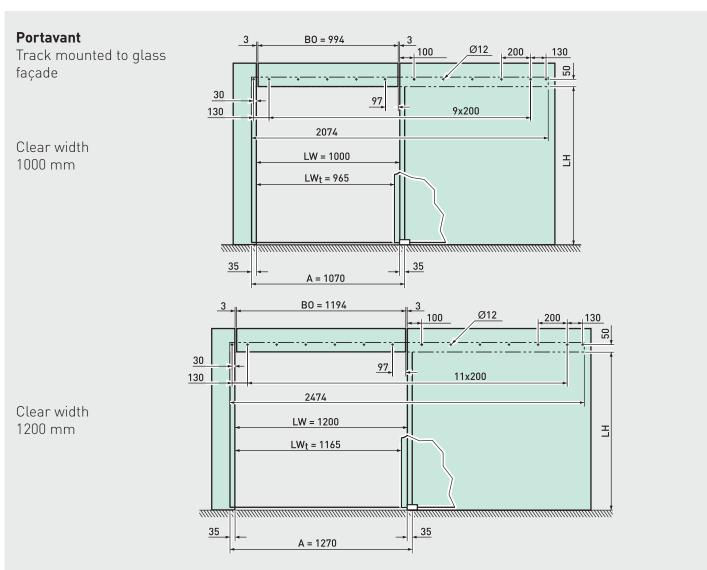
LW, = clear width of door opening

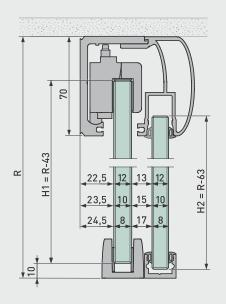
R = room height

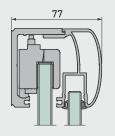


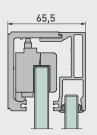
### **Build variability to meet customer requirements**











Determination of glass height

H1 = R - 43 mm (sliding sash)

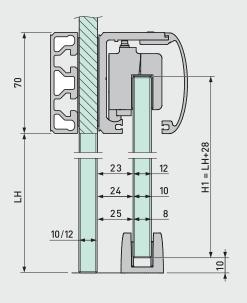
H2 = R - 63 mm (fixed sash)

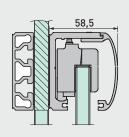
Determination of glass width

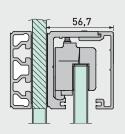
A = LW + 35 mm (sliding sash, one sash)

A = LW/2 + 33 mm (sliding sash, two sashes)

B = A + 35 mm (fixed sash, one and two sashes)







Determination of glass height: H1 = LH + 28 mm

Determination of glass width:

A = 1070 mm (clear width 1000 mm)

A = 1270 mm (clear width 1200 mm)

#### Key

A = glass width of sliding sash

B = glass width of fixed sash

B0 = transom light width

C = track length

H1 = glass height of sliding sash

H2 = glass height of fixed sash

LH = clear height

LW = clear width (opening)

LW, = clear width of door opening

R = room height







#### The company

Willach belongs to the leading producers of glass fittings in Europe. Since its establishment in 1889, the manufacture of products to the highest quality and precision standards has been the supreme dictum of the company. Numerous technical innovations and intelligent solutions with regard to detail meant that Willach was able to cement its pioneering reputation at an early stage. With the Vitris product line, Willach today offers a range of high quality fittings for glass sliding doors. Furthermore the product range comprises a comprehensive modular system of showcase fittings, sliding door locks and slot bar systems for discerning interior, shop and trade show furnishings. Vitris products are certified in accordance with ISO standards and are manufactured at our Ruppichteroth (Germany) production site to meet stringent manufacturing standards. This forms the basis for the excellent quality and consistently high level of availability of the complete Vitris range.

Contact us and let us advise you!


Gebr. Willach GmbH

Stein 2

D-53809 Ruppichteroth

Tel.: +49 (0)2295 92 08 -421/-422 Fax: +49 (0)2295 92 08 429 vitris@willach.com

www.willach.com
WillachGroup



Product descriptions, drawings and illustrations represent neither assured characteristics nor declarations of guarantee. Subject to change.

Edition 10/2010